

## MODULE 3 APPRAISING EVIDENCE


Evidence-Informed Policy Making Training







# RECAP OF PREVIOUS DAY OR SESSION



## MODULE 3 OBJECTIVES

At the end of this module participants will:

- Identify characteristics of basic research designs & methods
- Describe the types of evidence generated from different designs
- Describe how characteristics of critical thinking apply to assessing quality of evidence
- Know characteristics & questions to use for appraising the strength of a research publication & a body of evidence
- Demonstrate assessing levels & measures of strength of evidence for their policy issue

## RESEARCH DESIGNS PRIMER



#### **BUT FIRST...**

# DEFINITIONS: AT LIGHTENING SPEED

#### Research is...

- Process to discover new knowledge
- A systematic investigation
- Designed to produce generalizable knowledge

### Systematic is...

Done or acting according to a fixed plan or system;
 methodical

#### Generalizable is...

- Applied to other populations
- Published and disseminated





# THE SCIENTIFIC METHOD



# EXAMPLE: SCIENTIFIC METHOD & SMOKING

#### Observation

A lot of the people dying of lung cancer were smokers

#### **Hypothesis**

People who smoke are more likely to get lung cancer than people who don't smoke

#### **Experiment**

- Follow group of smokers to see how many get lung cancer. Follow group of non-smokers to see how many get lung cancer. Compare lung cancer rates between smokers and non-smokers.
- Did the results support the hypothesis?





- To find the truth (or get closer); expand knowledge
- ...and to get at the truth, the research has to be designed in a certain way
- The research design is part of the protocol
- The protocol is the set of rules/activities to be followed

# RESEARCH DESIGNS



Source: http://www.bartaste.com/wp-content/uploads/2012/05/Square-hole-round-peg-web-l.png

What are they and why important?

## MAJOR RESEARCH DESIGNS


- Action Research
   Design
- 2. Case Study Design
- 3. Causal Design
- 4. Cohort Design
- Cross-Sectional Design
- 6. Descriptive Design
- 7. Experimental Design

- 8. Exploratory Design
- 9. Historical Design
- 10. Longitudinal Design
- 11. Meta-Analysis Design
- 12. Observational Design

Detail in pre-reading and Participant Guide

**GROUP ACTIVITY** 

# GALLERY WALK



# TYPES OF EVIDENCE

**Primary research studies** empirically observe a phenomenon first hand. Typically:

- Experimental - Quasi-experimental - Observational

**Secondary review studies** re-examine primary studies. Typically:

- Systematic reviews - Non-systematic reviews

Theoretical or conceptual studies focus almost exclusively on the construction of new theories versus generating or synthesizing evidence

# QUALITATIVE RESEARCH

#### **Qualitative research:**

- Gathers understanding of human behavior & reasons for such behavior
- Investigates the 'why & how' of decision-making, not just 'what, when & where'
- Highly useful in policy & evaluation studies

#### Qualitative data:

- Text-based
- Derived from in-depth interviews, observations, analysis of written documents, FGDs, or open-ended questionnaires

## QUANTITATIVE RESEARCH

#### **Quantitative research:**

- Systematic scientific investigation of quantitative properties, phenomena & their relationships
- Objective is to develop & employ statistical models, theories and/ or hypotheses pertaining to phenomena & relationships

#### **Quantitative data:**

 Numerical data that can be manipulated using mathematical procedures to produce statistics

The process of measurement is central to quantitative research because it provides the fundamental connection between empirical observation & statistical expression of quantitative relationships

**GROUP DISCUSSION** 

# CRITICAL THINKING

What is it?

Characteristics of critical thinkers?

How does it relate to my work? To appraising evidence?

# ASSESSING STRENGTH OF EVIDENCE

- 1. Single study
- 2. Bodies of evidence

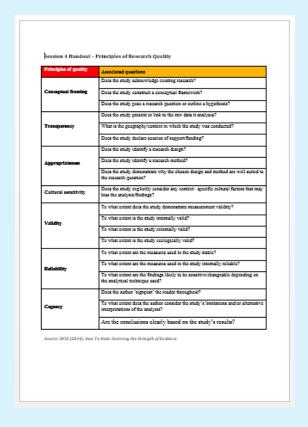
Evidence-informed policy is not just about getting research used, but getting 'good' research used

Scenario: You have an article/report from a new study in front of you. What is your thought process for deciding whether to read it and take it seriously? What questions do you ask yourself to make a determination?

# 10 QUESTIONS FOR CRITICALLY APPRAISING RESEARCH ARTICLE

- Is the study question relevant?
- Does the study add anything new?
- 3. What type of research question is being asked?
- 4. Was the study design appropriate for the research question?
- 5. Did the study methods address the most important potential sources of bias?
- 6. Was the study performed according to the original protocol?
- 7. Does the study test a stated hypothesis?
- 8. Were the statistical analysis performed correctly?
- 9. Do the data justify the conclusions?
- 10. Are there any conflicts of interest?

## CHECKLIST OF PRINCIPLES OF RESEARCH QUALITY – SINGLE STUDY





# TWENTY TIPS FOR INTERPRETING SCIENTIFIC CLAIMS

See Participant's Guide

#### COMMEN



vote in parliaments.
Perhaps we could teach science to politician? It is an attractive idea, but which busy politician has sufficient time? In practice, policy-makers almost never read scientific papers or books. The research relevant to the topic of the day — for example, minochoncrial replacement, bowine tuberculosis or machest waste disposal — is interpreted for me, and the science of the superior of the content by advisors or cut rule absorbers. And double-blind, randomined, replicated, controlled experiment with a large sample size and unambiguous conclusion that tackles the exact policy issue.

In this context, we suggest that the immediate priority is to improve policy-makers understanding of the imperfect nature of science. The essential skills are to be all science. The essential skills are to be all intelligently interrogate experts and advisors, and to understand the quality, limitations and biases of reidence. We term these interpretive scientific skills. These skills are more accessible than those required to understand the fundamental science itself, and can form part of the broad skill set of most politicians.

To this end, we suggest 20 concepts that should be part of the education of civil servants, politicals, policy advisers and journalists — and arryone else who may have to interact with science or scientists. Politicians with a healthy scepticism of scientific advocates might simply prefer to arm themselves with this critical set of knowledge.

with this critical set of knowledge. We are not so naive as to believe that improved policy decisions will automatically follow. We are fully aware that scientific judgement itself is value-laden, and that bias and context are integral to how data are collected and interpreted. What we collected and interpreted. What we contribute to a decision, and potentially contribute to a decision, and potentially vested interests. The harder part—the social acceptability of different policy contribute to a decision, and potentially vested interests. The harder part—the social acceptability of different policy of different policy contributes on the hards of politicians and the broader political process.

Of course, others will have slightly different lists. Our point is that a wider

## Twenty tips for interpreting scientific claims

This list will help non-scientists to interrogate advisers and to grasp the limitations of evidence, say William J. Sutherland, David Spiegelhalter and Mark A. Burgman.

21 NOVEMBER 2013 | VOL 503 | NATURE | 335 © 2013 Macmillan Publishers Limited. All rights reserved.

# ASSESSING STRENGTH OF EVIDENCE

Weigh the rigor of the evidence you found.

#### Ask:

- What makes the study important?
- Do the findings make sense?
- Who conducted the research and wrote the report?
- Who published the report?
- Did the researcher select an appropriate group for study?

# ASSESSING STRENGTH OF EVIDENCE (CONT.)

- If comparison groups are used, how similar are they?
- What has changed since information was collected?
- Are the methods appropriate to the research purpose?
- Does the study establish causation?
- Is the time frame long enough to identify an impact?
- Could data be biased due to poor research design?
- Are the results statistically significant?

## ASSESSING CONTENT QUALITY -- IN ADDITION TO STRENGTH OF EVIDENCE

#### Consider:

- Completeness missing anything?
- Uniqueness original?
- Timeliness up-to-date?
- Coverage depth?

#### Levels of Evidence Pyramid

This evidence pyramid provides a concept of higher to lower levels of evidence.

Source: UIC Evidence Based Practice Tutorial, ebp.lib.uic.edu



## MEASURES OF STRENGTH

### Internal validity

- The intervention is actually causing the desired outcome. Are the changes observed due to the intervention or due to other possible factors?
- How confident we are that the observed changes are due to the intervention
- Ability to rule-out competing explanations for observed changes

#### External validity

 The program is replicable, producing similar results in different settings

### **Program fidelity**

 How well a program is implemented according to established standards.
 Research on implementation of evidence-based programs shows that fidelity to core program elements is critical to success.

## P-VALUES

A p-value tells you if the relationship is strong enough to pay attention to.

P-values represent how likely the result would occur by chance.

Used to determine whether observed differences between experiment & control groups are due to systematic effects of treatments or simply to chance factors.

Look for p-values lower than .05 or 5%, when reading journal papers.

# APPRAISING QUALITY OF NON-SCIENTIFIC INFORMATION

This type is still important – even though it is not gathered through a scientific process with conceptual and analytical framework, research design, methods, etc.

Examples: newspaper articles, blogs, reports of commissions, government policy documents, or guidelines.

How do you go about appraising quality for this type of information?

See Handout 4 – Appraising Quality of Non-Scientific Information

**GROUP ACTIVITY** 

# EVALUATING STRENGTH OF BODY OF EVIDENCE

- 1. Very Strong
- 2. Strong
- 3. Medium
- 4. Limited
- 5. No evidence

Categories of evidence	Quality + size + consistency + context	Typical features of the body of evidence	What it means for a proposed intervention
Very Strong	High quality body of evidence, large in size, consistent, and contextually relevant.	Research questions aimed at isolating cause and effect (i.e. what is happening) are answered using high quality experimental and quasi-experimental research designs, sufficient in number to have resulted in production of a systematic review or metamalysis. Research questions aimed at exploring meaning (i.e. why and how something is happening) are considered through an array of structured qualitative observational research methods directly addressing contextual issue,	We are very confident that the intervention di or does not have the effect anticipated. The body of evidence is ve diverse and highly credible, with the findings convincing as stable.
Strong	High quality body of evidence, large or medium in size, highly or moderately consistent, and contextually relevant.	Research questions aimed at isolating cause and effect (i.e. what is happening) are answered using high quality quasi-experimental research designs and/or quantitative observational studies. They are sufficient in number to have resulted in the production of a systematic review or metamalysis. Research questions aimed at exploring meaning (i.e. why and how something is happening) are considered through an array of structured qualitative observational research methods directly addressing contextual issues.	We are confident that intervention does or do not have the effect anticipated. The body evidence is diverse an credible, with the findings convincing as stable.
Medium	Moderate quality studies, medium size evidence body, moderate level of consistency. Studies may or may not be contextually relevant.	Research questions aimed at isolating cause and effect (i.e. what is happening) are answered using moderate to high- quality quantitative observational designs. Research questions aimed at exploring meaning (i.e. why and how something is happening) are considered through a restricted range of qualitative observational research methods addressing contextual issues.	We believe that the intervention may or m not have the effect anticipated. The body evidence displays som significant shortcomin There are reasons to think that contextual differences may unpredictably and substantially affect intervention outcomes
Limited	Moderate- to- low quality studies, medium size	Research questions aimed at isolating cause and effect (i.e. what is happening) are answered using moderate to low- quality ouantitative observational studies. Research	We believe that the intervention may or m not have the effect anticipated. The body

See Handout 6: Evaluating the overall strength of a body of evidence in Participant's Guide. Source: DFID (2014). How To Note: Assessing the Strength of Evidence.

# APPRAISING BODIES OF EVIDENCE

- 1. Summarize **technical quality** of body of evidence
  - <u>Builds directly upon prior assessment</u> of the quality of single research studies conducted individually or as part of a secondary study (e.g., a systematic review)
- 2. Assess the overall strength of a body of evidence
  - Directly linked to the quality, size, consistency and context of the collection
- If time or expertise are not available to assess <u>all</u> individual studies in a body of evidence...:
  - Seek to use evidence synthesis products which assess the quality of individual studies
  - Make a judgement about a body of evidence based on the criteria for strength of a body of evidence (e.g., quality, size, consistency, strength)



## SYSTEMATIC

- Systematic reviews may be preferred in EIPM, as opposed to using single studies.
- Systematic reviews sum up the best available research on a question by synthesizing results of several studies
- See Handout 9 for more details on Systematic Reviews
   & why they are preferred in EIPM

Ideally, combine with newer or perhaps 'out-of-the box' single studies which may not have been included in a systematic review

# PRACTICAL APPLICATION EXERCISE 3

#### Part 1

- 1. Assess the strength of at least one of the research documents you found for answering your policy question
- 2. Provide a brief, but critical summary of its strength and/or weaknesses, & indicate your decision on whether you will use the research document in your work or not [40 min]

#### Part 2

1. Individual feedback from facilitators [40 min]

Use Module 3 Worksheet – Appraising Evidence

# MODULE 3 OBJECTIVES

At the end of this session participants will:

- Identify characteristics of basic research designs & methods
- Describe the types of evidence generated from different designs
- Know characteristics & questions to use for appraising the strength of a research publication & a body of evidence
- Demonstrate assessing levels & measures of strength of evidence for their policy issue
- Describe how characteristics of critical thinking apply to assessing quality of evidence

# MODULE REFLECTION & EVALUATION



Source: https://pixabay.com/en/stones-stacked-balance-842731/