

SESSION 5 SYNTHESIZING EVIDENCE


Evidence Informed Policy Making Training







RECAP OF PREVIOUS DAY OR SESSION



SESSION 5 OBJECTIVES

At the end of this session participants will:

- Know key characteristics for assessing 'usability' of evidence
- Define evidence synthesis and describe steps in synthesizing
- Describe what makes policy recommendations 'actionable'
- Know functions and key elements of a policy brief
- Demonstrate evidence synthesis and draft a policy brief on their issue
- Use the 'elevator pitch' strategy to effectively deliver key messages about their policy issue
- Two tips for effective presentations

DETERMINING USABILITY

Scenario: You are considering using a piece of evidence.

To be useful in your situation, what kinds of questions are you asking about the evidence?




USABILITY OF EVIDENCE – 2 CONSIDERATIONS:

- 1. Applicability refers to the <u>feasibility</u> of an innovation in a particular setting
- Is it possible to implement it in your country?

- 2. Transferability refers to the generalizability of an innovation
- If relevant to your context, is it likely to generate the same impact in your setting?

GROUP ACTIVITY:


APPLICABLE FOR YC CONTEXT?



- Handouts: (1) 'Assessment of Applicability &
 Transferability' and (2) An Evaluation of a Community based food supplementation for people living with HIV in
 Ghana.
- 2. In small groups, choose an institution or organization you are familiar with, e.g. the MoH.
- 3. Answer questions to determine the evidence or innovation's applicability (feasible) and transferability (generalizable) in the chosen institution. [20 min]
- 4. Report backs [10 min]

SYNTHESIZING EV

Let's hear from our experts in the room... who routinely synthesizes evidence at work?



Source: https://pixabay.com/en/circles-colors-primary-red-blue-27975/

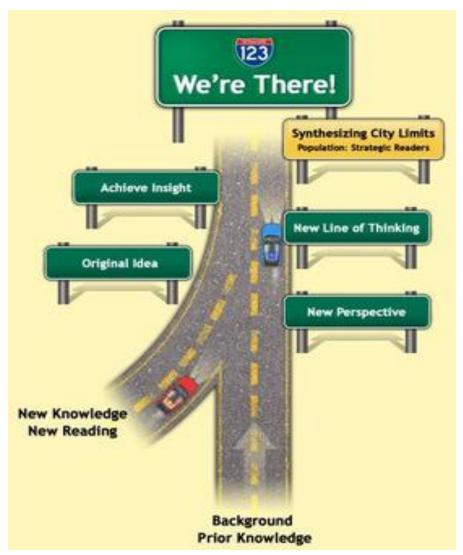
What is synthesis anyway??

WHAT IS SYNTHESIS?

"Synthesis is the process of ordering, recalling, retelling, and recreating into a coherent whole" (Zimmermann & Hutchins, 2003)

- Brings information together in new ways & helps interpret it
- Enables you to provide background, explore causes & effects, contrast explanations, or consolidate support for your argument
- Can consolidate summaries of several sources & point out their relationships

SYNTHESIS – WHAT ARE THE STEPS?



Source: Bumgarner, S., (2016). Synthesizing. http://www.ohiorc.org/adlit/strategy/strategy_each.aspx?id=000002

STEPS FOR SYNTHESIZING EVIDENCE

- 1. Identify
- 2. Read
- 3. Focus
- 4. Think
- 5. Arrange

- 6. Write
- 7. Visualize
- 8. Revise
- 9. Document

TIPS FOR COMPELLING AND CONCISE SYNTHESES

- Summary is evidence-informed
- Simplify complex evidence
- Complement quantitative and qualitative evidence (Use facts and stories)
- Keep it short and simple

3 main messages:

- The problem
- Supporting evidence
- Recommendation



Source: https://commons.wikimedia.org/wiki/ File:Unbalanced scales lighter one blue.sva

TIPS FOR COMPELLING AND CONCISE SYNTHESES (CONT.)

The 5Cs for effective summaries

- 1. Clear
- Compelling
- 3. Credible
- 4. Coherent
- 5. Concise

Unpack complex into simple

58% of people in Malawi cannot afford maize flour

Nearly 6 in ten people in Malawi cannot afford maize flour


WHAT'S THE DIFFERENCE? Summary Synthesis

- 1. Basic reading/writing technique
- 2. Pulls together information to highlight the key points
- 3. Re-iterates the information
- 4. Shows what original authors wrote
- 5. Addresses one set of information (article) at a time. Each document remains distinct
- 6. Presents cursory overview
- Demonstrates understanding of overall meaning

- 1. Advanced reading/writing technique
- 2. Pulls together information to highlight AND draws your own conclusions
- Combines and contrasts from different sources
- Reflects your knowledge about original authors writing, but creates something new
- 5. Combines parts and elements from a variety into one unified entity
- 6. Focuses on both main ideas and details
- Achieves new insight

Source: Adapted from Eaton, S. (2010). Reading strategies: Differences between summarizing and synthesizing.

COPYING IS PLAGIARISM



Do not take someone else's work or ideas and pass them off as yours.

- 1. Paraphrase put text in your own words
- 2. Quote if you cannot say it any better
- 3. Cite your source in any case

PRACTICAL APPLICATION EXERCISE 4

Prepare summaries and a synthesis of the main findings and conclusions from evidence found to answer your policy question.

- 1: Prepare summaries of your key documents (\sim 60 min)
- 2: Based on the summaries, prepare a 2 page synthesis of the findings, implications and conclusions (\sim 1 hour 30 min)
- 3: Facilitators provide individualised feedback (1 hour)

Worksheet: Synthesizing evidence and writing actionable recommendations.

DEVELOPING ACTIONABLE RECOMMENDATIONS

What is a policy recommendation? What makes it actionable?

RECOMMENDATION IS...

- ... simply written policy advice
- ... the chief <u>product</u> of the work of government managers to create & administer public policy

In addition to simple, highest level of accuracy.

Examples:

- As a global public health recommendation, infants should be exclusively breastfed for the first six months of life to achieve optimal growth, development and health.
- Require hospitals to establish representative Pharmacy and Therapeutics Committees with defined responsibilities for monitoring and promoting quality use of medicines.
- WHO's 2012 task sharing recommendations to allow: clinical officers to provide tubal ligation and vasectomy services; auxiliary midwives to offer implants and IUDs in the context of targeted supervision and monitoring and evaluation; Community health workers to provide injectables in the context of targeted supervision

OPTIONS BEFORE MAKING RECOMMENDATIONS

When making specific recommendations, you should know what the current situation is — what is working and not working — as well as the evidence for <u>other</u> policy options and recommendations in addition to yours.

This type of analysis can improve the recommendations you propose and give them credibility.

It also allows you to effectively respond to counterarguments or competing recommendations.

DEVELOPING ACTIONABLE RECOMMENDATIONS

Ask:

- What specifically needs to be changed?
- How will this change come about?
- What resources will be needed? Where will the resources come from?
- What is the overall benefit to the policymaker and to society?

The word 'actionable' suggests that recommendations should use active language' words like use, engage, incorporate

EXAMPLES OF ACTIONABLE RECOMMENDATIONS...

From Case Study:

- 1. Harmonize funding
- Strengthen government leadership in enabling FP & HIV linkages
- 3. Ensure supply chain and commodity security
- Address human resources challenges skills, numbers, motivation
- 5. Strengthen the M&E system
- 6. Engage civil society & community

PRACTICAL APPLICATION EXERCISE 5

- 1. Prepare a few slides to share your:
 - Key findings from the synthesis you prepared
 - Three (3) actionable recommendations [30 minutes]
- 2. Participants present and receive feedback [1 hour 15 min]

ODI Handout on 'How to Write a Policy Recommendation'

POLICY BRIEFS

What are they?

How are they used?



What is included on a policy brief? What is NOT included?

POLICY BRIEFS (CONT.)

- ... are concise, stand-alone documents focussing on a particular issue requiring policy attention
- ... are an important research product for use by decision-makers

They can be particularly effective in bridging research/evidence and policy

POLICY BRIEFS (CONT.)

Four Main Functions

- 1. Explain and convey the urgency of the issue
- 2. Present policy recommendations or implications
- 3. Provide evidence to support the reasoning behind policy recommendations
- 4. Point the reader to additional resources

WHAT DO POLICYMAKERS WANT TO SEE IN A POLICY BRIEF?

The impact of your policy recommendations partly depends on how well the issue and arguments are presented



WHAT POLICYMAKERS WANT IN A BRIEF

- Short, visually appealing document that is concise, quick to read, easy to understand
- Content immediately useful and relevant to operational work
- A visual or diagram mapping the evidence the most helpful summarize evidence for & against interventions, and note quality/region of evidence
- 4. A clear, accessible key messages section
- References to allow readers to follow up

KEY ELEMENTS OF A POLICY BRIEF

- Title of Policy Brief
- Executive summary or Key Messages
- Introduction (Context and Importance of Problem)
- Critique and justification of the policy options
- Recommendations
- References

Also...

⁻Source: Global Debate & Public Policy Challenge (no date). Writing Guidelines: Policy Brief. http://gdppc.idebate.org/content/writing-guidelines-policy-brief

KEY ELEMENTS OF A POLICY BRIEF CONTINUED

A policy brief may contain the following:

- Boxes and sidebars
- Tables
- Graphics
- Photographs
- Authors
- Acknowledgements
- Publication details
- References

Plan both the content and format of your brief. Generally, policy briefs are four pages in length (around 2,200 words, including references and tables).

VIDEO: ART & CRAFT OF POLICY BRIEFS



Source: The Women's and Children's Health Policy Center (WCHPC) at the Johns Hopkins Bloomberg School of Public Health (2016). The Art and Craft of Policy Briefs: Translating science and engaging stakeholders'.

http://www.jhsph.edu/research/centers-and-institutes/womens-and-childrens-health-policy-center/de/policy brief/video

GROUP ACTIVITY

CRITIQUE POLICY BRIEFS

- 1. Break into groups
- 2. Use sample briefs and checklist handout, Policy Brief Checklist, to critique briefs [15 min]
- 3. Groups present summary of assessment [3 min]


		Policy Brief Chec	klist
Jse t	his che	cklist to critique your own policy brief or review another aut)	or's brief.
		Flows Clearly	
Yes	Needs Work		Comments and suggestions:
		Aim is clear	
		Conclusion is clear at the outset	
		Problem is clearly stated and backed with evidence	
		Recommended actions are clear and specific	
		Recommendations flow logically from the evidence presented	
		All information is necessary for the development of the	
		argument	
Con	tent is	Appropriate for the Audience	
Yes	Needs Work	7,	Comments and suggestions:
		Importance to the audience is clear	
		Recommendations are appropriate for the audience	
		Recommendations are appropriate for the audience Understandable without specialized knowledge	
		Understandable without specialized knowledge	
	guage		Comment and suspection:
Lan Yes	guage Needs Work	Understandable without specialized knowledge is Clear, Concise, and Engaging	Comments and suggestions:
	Needs	Understandable without specialized knowledge is Clear, Concise, and Engaging Words are not unnecessarily complex	Comments and suggestions:
	Needs	Understandable without specialized knowledge is Clear, Concise, and Engaging Words are not unnecessarily complex Jargon is not used	Comments and suggestions:
	Needs	Understandable without specialized knowledge is Clear, Concise, and Engaging Words are not unnecessarily complex	Comments and suggestions

PRACTICAL APPLICATION EXERCISE 6

Developing your policy brief

- Begin writing the first draft of your policy brief
- 2. Use the Handout on Key Elements of a Policy Brief for guidance [2 hours 30 min]
- 3. One-on-One feedback on drafts [40 min]

ELEVATOR PITCH: WHAT IS IT?



Created by Miguel C Balandrano from Noun Project

3 COMPONENTS OF AN ELEVATOR PITCH

- 1. Problem
- 2. Evidence
- 3. Recommendation




ELEVATOR PITCH SHOULD BE A...

Brief, persuasive speech about your policy

issue - 60 sec

- Interesting
- Memorable





Source: https://aggieresearch.wordpress.com/2012/02/21/anatomy-of-an-elevator-pitch-to-the-nsf/source. The properties of the control of the



THINK ABOUT YOUR AUDIENCE

What is the hook that will get them interested in your issue?

- •What is in it for them?
- •Why should they listen to you?
- •End with a request What you want from your audience (e.g., a meeting to discuss the issue further)

DEMONSTRATE PITCH – EIPM

Evidence Informed Policy Making

Problem:

Generaments cannot create effective policies without accurate.


Generaments cannot create effective policies without and what we do are unfortunate gaps between what we know and what we do considerations in policymaking, including ideology, politics, considerations in policymaking, including ideology, politics.

Solution:

So it's very exciting that policymakers globally and in A coidence as part of their decision—making processes. In a coidence as part of their decision—making. What this mean as "evidence—informed policymaking." What this mean then considering how different forms of evidence can fee information available.

Relevance:
All sorts of policy decisions can be informed and the
All sorts of policy decisions can be informed and the
particular problems, identifying the most powerful
have the highest impact from the investment. The
documented, and hold a lot of potential for as in
documented, and hold a lot of potential

The ash: I wonder if you'd be interested in a longer conlibe accessing, appraising, and synthesizing a




PRACTICAL APPLICATION EXERCISE 7

1. Write a draft of your elevator pitch [30 min]

2. In two groups, role play giving your elevator pitch and receive feedback [40 min]

TIPS ON POWERPOINT AND PRESENTATION



POWERPOINT PRESENTATIONS

Less is more.

ONE WORD ON EFFECTIVE PRESENTATIONS

Practice.

SESSION 5 OBJECTIVES

At the end of this session participants will:

- Know key characteristics for assessing 'usability' of evidence
- Define evidence synthesis and describe steps in synthesizing
- Describe what makes policy recommendations 'actionable'
- Know functions and key elements of a policy brief
- Demonstrate evidence synthesis and develop of recommendations and draft a policy brief on their issue
- Use the 'elevator pitch' strategy to effectively deliver key messages about their policy issue
- Identify tips for effective presentations

SESSION REFLECTION AND EVALUATION

Reflection:

 After your own reflection, share with the group 2-3 things you learned about synthesizing evidence

EXTRA SLIDES

EVENING READING

• SUPPORT Tools for Evidence-informed health Policy Making (STP) 13: Preparing and using policy briefs to support evidence-informed policy making

Participant's Guide: Handouts & Readings section

REFLECTION

What did you learn that you can use in your work place?

What would you share in a debrief at your work place?

Are there sub-topics from the session you want to explore more?

What ideas did this session generate for you?

Are there tasks or "to-do's" you want to follow up on later?

Are there topics or areas you want to clarify with the facilitator or group?

TIPS FOR DEVELOPING EFFECTIVE POWERPOINT PRESENTATIONS

- Few slides
- Limit information to a single point or idea per slide
- Keep slides simple with plenty of open space
- Use <u>powerful</u> titles that communicate the point of the slide

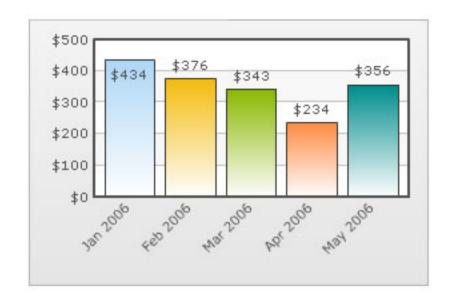
- Use 'power-points' not sentences
- Use visuals graphics, pictures
- Simplicity
- Large readable type
- Strong color contrast
- Use slide master to create consistent slides

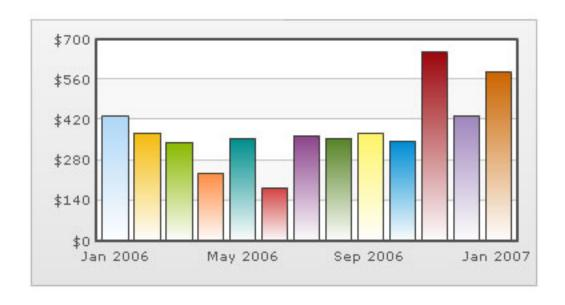
TIPS FOR DEVELOPING EFFECTIVE GRAPHS & CHARTS

- Keep it simple avoid complexity in graphs/charts
- Focus on key information one message per chart/ graph
- Have clear labels & legends
- Don't use a chart/graph if you don't have to

TIPS FOR DEVELOPING EFFECTIVE GRAPHS & CHARTS CONTINUED

- 1. Make friends with white space
- 2. Don't just share data MAKE MEANING!
- 3. Serve bite-size pieces

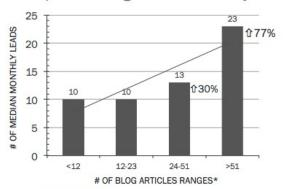




More blogging = **MORE LEADS.**



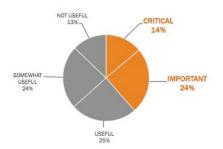
Impact of blog size on monthly leads



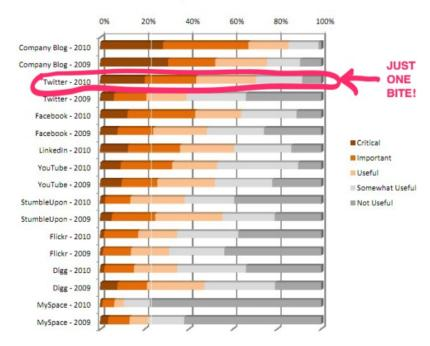
Sample size: 767 customers.

- * Each range includes article data for approximately 25% of customers.
- $\rm **$ Data is based on blog articles posted as of 2/1/10 and leads generating in January 2010.

More than 1/3 of marketers say Twitter is "critical" or "important" to their business.



How Important Are These Services to Your Business? (2010 vs. 2009)



source